EXPRESS XT

FROM 360 TO 950 GPD (1,360-3,600 LPD) OF PURE WATER

PURE WATER FOR SMALL TO MID-SIZED YACHTS





The Blue Water Express XT series watermakers feature fully automatic operation with capacities up to 40 gallons per hour (150 liters per hour). Designed to fit into tight spaces of small and mid-sized yachts, the XT is ideal for applications where it is difficult to access the watermaker while the vessel is underway.

- Fully automatic operation
- Simple LCD screen controller
- Available in compact or modular configurations
- Standard Fresh water flush system included
- High rejection membranes
- Dual voltage 50/60Hz motors
- Quiet and reliable high pressure pumps
- Optional remote control



THE NEXT EVOLUTION IN WATERMAKER DESIGN

FULL LINE OF WATERMAKERS FROM 200 TO 3,400 GPD WORLDWIDE SALES, PARTS AND EXPERT SERVICE



BLUEWATERDESALINATION.COM

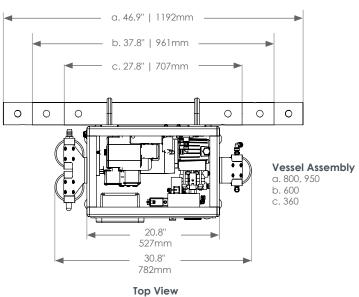
Tel: 1 (562) 426-2412

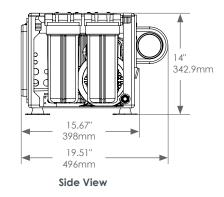


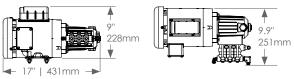
DRAWINGS & SPECIFICATIONS

Model	No. of Membranes	Hourly Production	Daily Production	Feed Flow	Weight
EX XT 360	1	15 GPH 57 LPH	360 GPD 1,360 LPD	1.5 GPM	140 lbs 64kg
EX XT 600	1	25 GPH 95 LPH	600 GPD 2,270 LPD	3.0 GPM	160 lbs 73kg
EX XT 800	1	33 GPH 126 LPH	800 GPD 3,030 LPD	3.0 GPM	170 lbs 77kg
EX XT 950	1	40 GPH 150 LPH	950 GPD 3,600 LPD	4.2 GPM	170 lbs 77kg

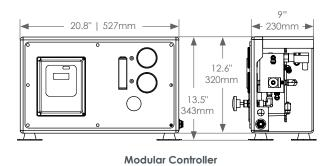
Model	Booster Pump	HP Pump	Run Amps 110V/220V	Start Amps 110V/220V
EX XT 360	0.5 HP 0.37 KW	1 HP 0.74 KW	13 6.5	72 28
EX XT 600	0.5 HP 0.37 KW	2 HP 1.47 KW	26 13	94 47
EX XT 800	0.5 HP 0.37 KW	2 HP 1.47 KW	26 13	94 47
EX XT 950	0.5 HP 0.37 KW	2.5 HP 1.8 KW	31 15.5	109 55

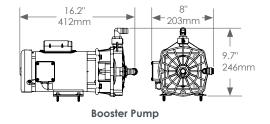






HP Pump (360) HP Pump (600, 800, 950)





ADDITIONAL DRAWINGS AVAILABLE AT: BLUEWATERDESALINATION.COM/WATERMAKERS/EXPRESS-XT

